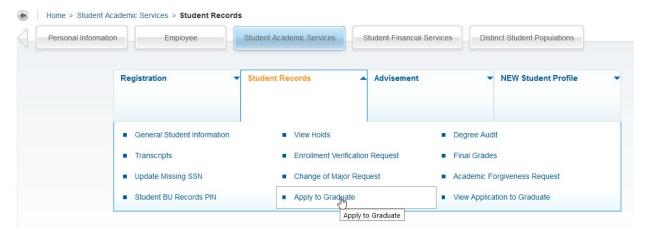
Apply to Graduate:

BearWeb Home > Student Academic Services > Student Records > Apply to Graduate

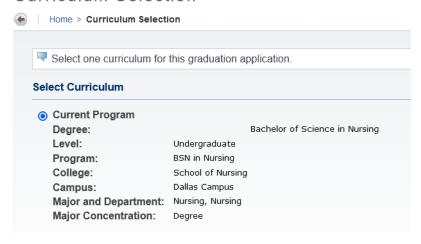


(1) Select current or most recent term to pick the correct curriculum info:

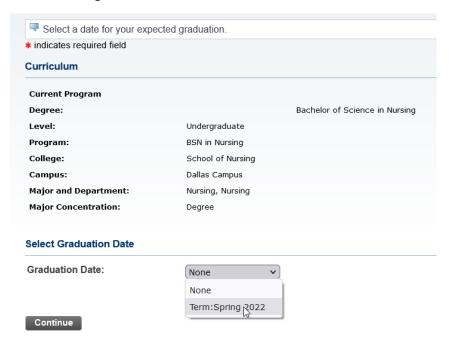
Curriculum Term Selection



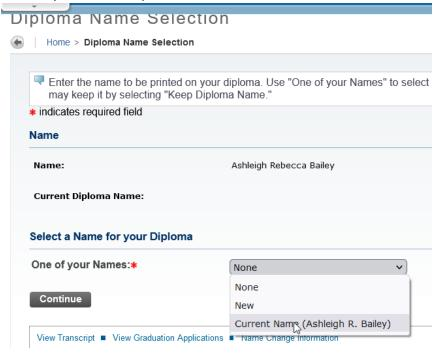
Curriculum Selection



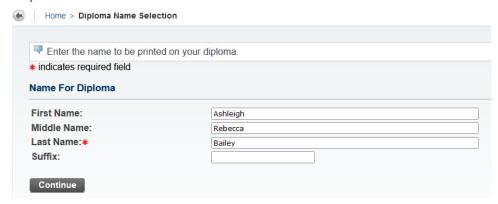
(2) Select the correct graduation term:



(3) Indicate your desired diploma name:

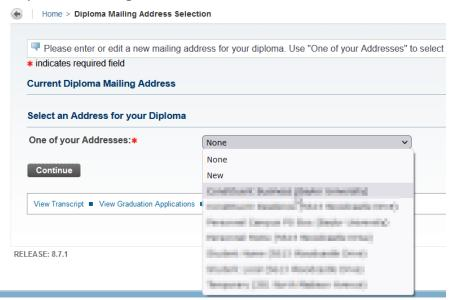


Diploma Name Selection

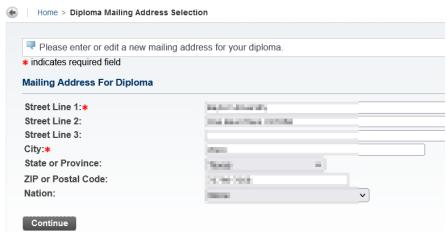


(4) Indicate your desired diploma delivery address:

Diploma Mailing Address Selection

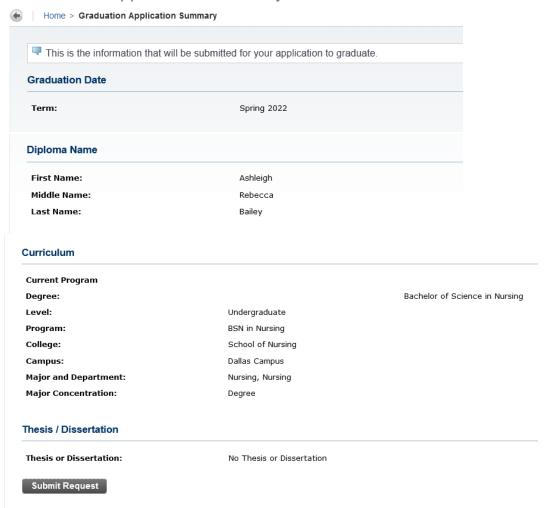


Diploma Mailing Address Selection



(5) Review Application

Graduation Application Summary



(6) If information is correct, submit form. You will see the following confirmation page:

Graduation Application Signature Page



View Existing Graduation Application:

BearWeb Home > Student Academic Services > Student Records > View Application to Graduate



Saved Application info will show details about your diploma name/address, curriculum, etc.:



